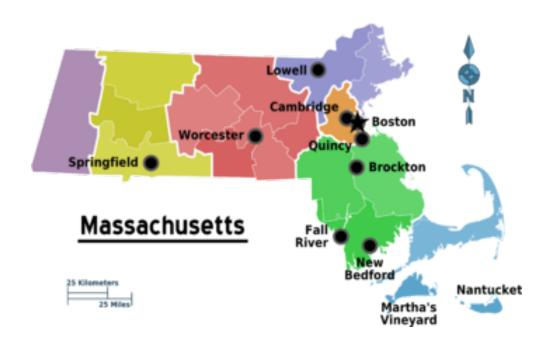






Sterling Master Plan Update: Economic Development

Master Plan Committee Meeting July 19, 2018



State Requirement

From Chapter 41,
Setion 81D:
"(4) Economic
development element
which identifies
policies and strategies
for the expansion or
stabilization of the
local economic base
and the promotion of
employment
opportunities."

Typical Scope/Sequence

- ✓ Existing Conditions, informed by:
 - Regional context
 - Population, labor force trends
 - Employment base profile
 - Growth & change in business mix
 - Self-employment trends
 - Economic development indicators
- ✓ Issues & Opportunities industry strengths/weaknesses, regional trends, barriers
- ✓ Recommendations
- ✓ Action Plan

Components: Existing Conditions

- Population size, especially working-age population
- Labor force characteristics:
 - Age
 - Educational attainment
- Employment base
- Wages
- Housing costs
- Infrastructure
- Natural resources
- Setting

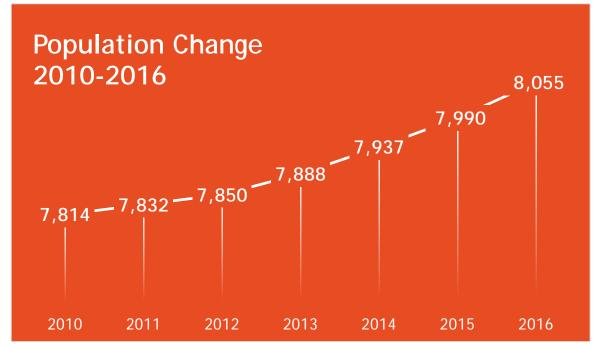
Some Working Vocabulary

- Total population includes everyone living in your town, regardless of household type or citizenship.
- Your *labor force* includes residents 16 and over, employed or looking for work. In Sterling: 4,200
- A person's *occupation* is what she does for work. Example: a civil engineer.
- An industry is the type of economic activity her employer conducts. Example: Professional or Technical Services.
- **Class of worker** means the type of establishment hat employs her. Examples: private wage employee or sefemployed person.

Population Trends

By 2030, Sterling's dependent population will be larger than the workforce.

Age dependency ratio in 2030: 1.027. In 2035, 1.084.

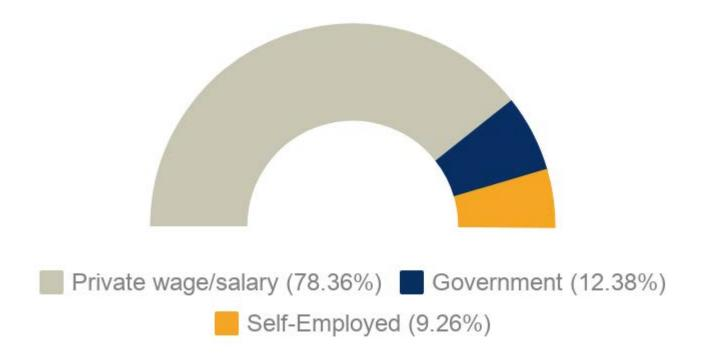


Age Group	2010	2015	2020	2025	2030	2035
0-19	2,070	1,877	1,686	1,508	1,378	1,331
20-44	1,969	1,857	1,866	1,886	1,850	1,635
45-64	2,713	2,669	2,465	2,202	1,977	1,952
65+	1,056	1,504	1,949	2,316	2,554	2,557

Labor Force Trends

Percent Sterling's Employed Labor Force by Industry 1.6% Agriculture, forestry, fishing and hunting, and mining (64) 7.6% Construction (301) 12.0% Manufacturing (475) 2.5% Wholesale trade (101) 11.3% Retail trade (449) 3.0% Transportation and warehousing, and utilities (118) 1.2% Information (47) 8.1% Finance and insurance, and real estate (320) 16.8% Professional, scientific, management, administrative (665) 21.0% Educational; health care and social assistance (831) 6.1% Arts/entertainment, recreation, accommodation, food (241) 5.3% Other services, except public administration (212) 3.6% Public administration (141)

Class of Worker



About 6 percent (probably more) work at home all or part of the work week.

Employment Base

How Many	
Jobs?	In What Industries?
24	Agriculture, Forestry, Fishing and Hunting
153	Arts, Entertainment, Recreation
741	Manufacturing
175	Wholesale Trade
229	Construction
108	Transportation & Warehousing
106	Administrative & Waste Services
197	Accommodation & Food Services
69	Other Services
72	Professional & Technical Services
313	Health Care & Social Assistance
176	Educational Services
18	Information
90	Retail Trade
30	Finance & Insurance

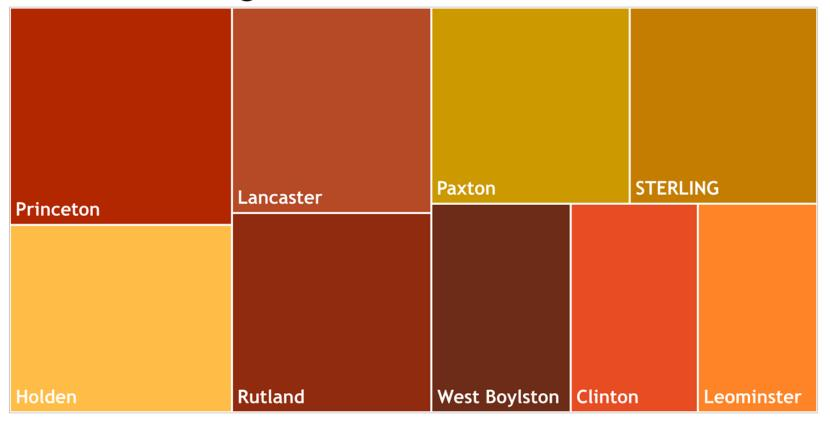
Comparatively Speaking ...

Location	
Quotient	What industries?
4.349	Agriculture, Forestry, Fishing and Hunting
3.926	Arts, Entertainment, Recreation
2.773	Manufacturing
1.869	Wholesale Trade
1.861	Construction
1.130	Transportation & Warehousing
1.011	Administrative & Waste Services
0.962	Accommodation & Food Services
0.658	Other Services
0.601	Professional & Technical Services
0.592	Health Care & Social Assistance
0.572	Educational Services
0.447	Information
0.304	Retail Trade
0.286	Finance & Insurance

How are the region's households doing?

\$62,805 Clinton \$98,630 Holden \$96,813 Lancaster \$58,955 Leominster \$91,989 Paxton \$114,167 Princeton \$94,028 Rutland \$87,039 STERLING \$68,673 West Boylston

Regional Household Incomes



- What does "economic development" mean to you? What is it comprised of, how should it be measured, and how should it be evaluated?
- What is your vision of Sterling's economic future?
 Imagine Sterling at its very best in terms of employment, prosperity, adequate facilities and services, and a good quality of life. What does that look like?
- How many of you own a business in Sterling? How many of you work for an employment establishment located in Sterling?

- What is Sterling doing well that supports and enhances economic development?
- What makes Sterling attractive to small businesses, and where – what parts of town – tend to be conducive to small business activity?
- If someone wants to bring a new business in Sterling, where should that person start? Who should the business owner start with at town hall? In the community?

- Is there a regional consensus on development issues facing Sterling's region today? (And how should we define "region" for economic development purposes?)
- Considering the employers already located in and around Sterling, what kinds of businesses do you think are most likely to thrive here? Why?
- Are there any issues finding employees to fill jobs in Sterling? Are you aware of any concerns with skill gaps, education, workforce preparedness?

- Are the infrastructure, resources, and services in Sterling adequate for present and future employment base growth? Any concerns? Are there are other barriers to growth and development?
- How could Sterling improve on its existing efforts that would help to retain existing employers or attract new ones?

Last questions!

- How many of you would recommend Sterling as a place to live? How about as a place to operate a business?
- What non-economic factors might be important in the development process in Sterling?

Community Survey

(Timeline: September)

- What do you want to know from your residents?
- What really matters to people in Sterling?
- How can we encourage participation in the survey?



